EZHOMES LIMITED www.ezhomesworld.com info@ezhomesworld.com




X D O C X

MODULAR


PEED CONSTRUCTIO


EZHOMES, THE EASY SOLUTION TO SIMPLIE YOUR LEFT



IODULAR

ZHDMES







EZHOMES, THE HOUSE OF THE


- The second sec

Our goal was to develop a futuristic solution for customers who need a roof over their heads quickly. Everything is included—EZhomes installation solutions cover furniture, plumbing, and electrical conduits, all ready for same-day connection.

Looking Ahead: EZhomes

As EZhomes continues to innovate and expand, the company remains dedicated to its core values of quality, sustainability, and affordability. Future plans include developing new design concepts, integrating smart home technologies, and entering additional markets. By staying at the forefront of construction technology and design, EZhomes is well-positioned to shape the future of housing.

With EZhomes, this future is now within reach.



Hex dumont

Sumplifun

Mon

THE EASY SOLUTION


Modular house **Residential Pre** fabricated House Holiday Cottage Dwelling House (Backyard rental) Air BnB and rental house House extension




Certification CAM / WorldCC CAM / WorldCC



Rapid installation 8-hour assembly



Wind resistance 250kM/h



Soundproofing > 60db



Fire resistance Grade 3 (0.5 hour Grade 3 (0.5 hours)



Seismic resistance Grade9

TP



Snow load capacity 1 kM/m2



Anticorrosion





.71

COMPOSITE UI Wall Easy to install and maintain, designed for modern living, featuring a variety of designs

.72

EZWOOD COMPOSITE Comfort Meets Modern Elegance High-end, modern pieces crafted for both style and comfort.

.73

EZWALL FIELD R Easy to install and maintain, designed for modern living, featuring a variety of designs

.74

ALU EZ FLOOR Premium Quality and Effortless Elegance Bringing premium-quality solutions

.75

EZ WALL COMPOSITE design Easy to install and maintain, designed for modern living, featuring a variety of designs

.76

EZ WALL COMPOSITE design Easy to install and maintain, designed for modern living, featuring a variety of designs

.77

EZWALL FIELD OUTR Easy to install and maintain, designed for modern living, featuring a variety of designs

.78

EZ WALL Premium Quality and Effortless Elegance Bringing premium-quality solutions that combine simplicity with style.

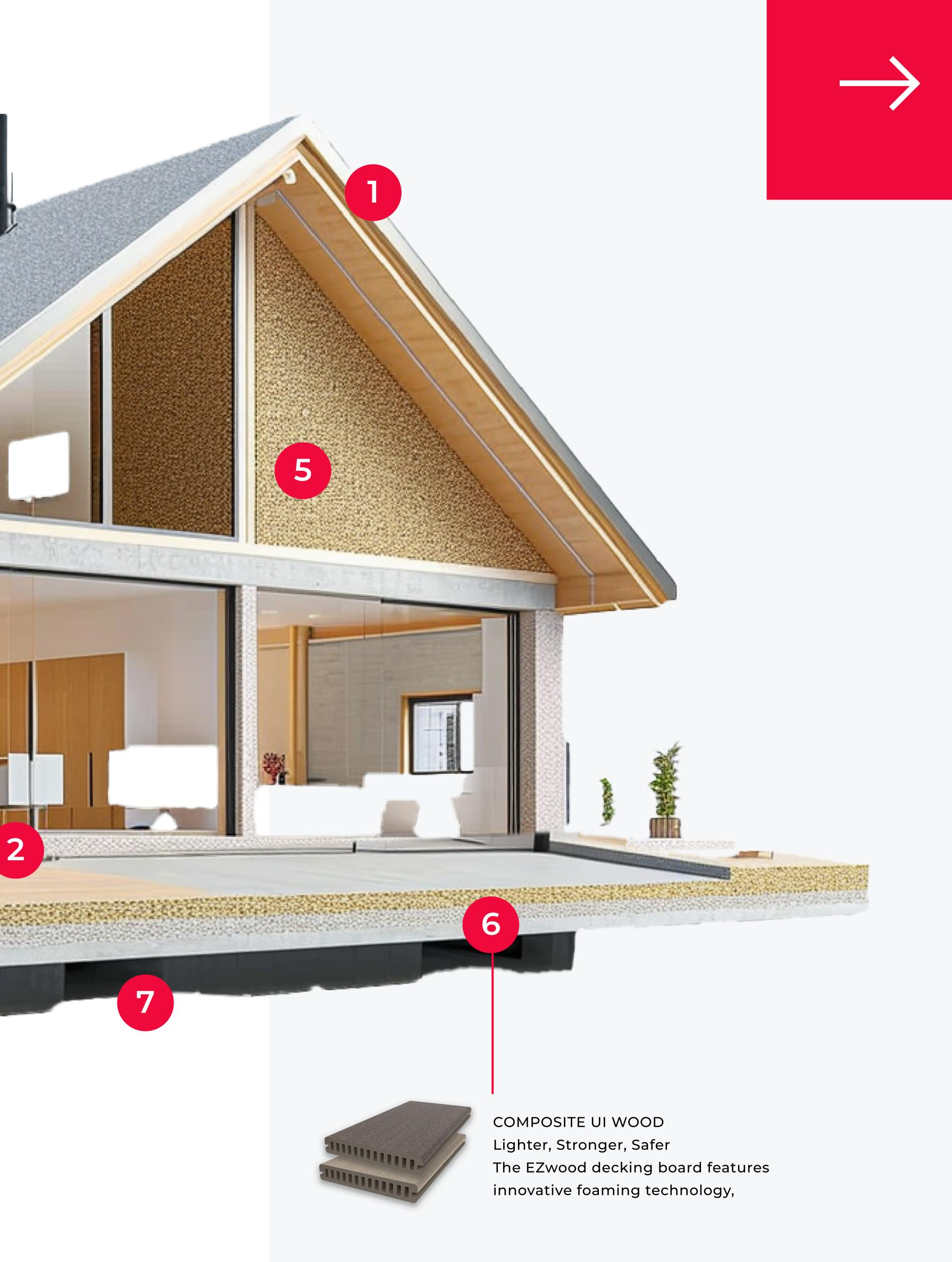


COMPOSITE WALL Flexible stones have the flexibility of organic materials and can be shaped arbitrarily But it also retains the durability of inorganic materials

-

COMPOSITE UI FLOOR Premium Quality and Effortless Elegance Bringing premium-quality solutions

THE OWNER WATER





With an area of 42,3 m², this house offers an ideal living space. This house can be used as a holiday home or housing solution, and it is available in three different versions.

A CONTRACT A CAR & THE CONTRACT AND

THE 420 SOLUTION

EXPLORE OUR MODULAR HOME COLLECTION

Area 42,3 m² / 455.31 Sq/ft[/ultimate_heading]

Net Indoor Area 38,4m² / 413.33 Sq/ft

Unfold Size (L*W*H) 5960mm x 7094mm x 2728mm 19' 6 41/64" x 23' 3 19/64" x 8' 11 13/32"

Packing Size (L*W*H) 6058mm x 2438mm x 2896mm 19' 10 1/2" x 7' 11 63/64" x 9' 6 1/64"

Interior Ceiling Height 2500mm / 8' 2 27/64"

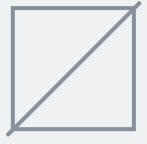
Wind Load 3.0K N/m² / 62,66 lb/ft²

Floor Load 2.0K N/m² / 41,77 lb/ft²

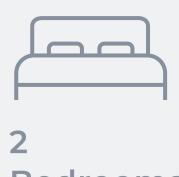
Roof Dead Load 0.5K N/m² / 10,44 lb/ft²

Snow Load 1.5K N/m² / 31,33 lb/ft²

Roof Live Load 0.5K N/m² / 10,44 lb/ft²



42,3 m² 455.31 Sq/ft




Bedrooms



Bathroom




From 49 490 \$*





Discover this unique prefabricated house, combining practicality, design and flexibility. Built with a metal frame.



42,3 m² 455.31 Sq/ft



Bedrooms



. Bathroom



From 49 490 \$*

THE 270 SOLUTION

EXPLORE OUR MODULAR HOME COLLECTION

Area. 27,6 m² / 297.08 Sq/ft

Net Indoor Area. 24.8m² / 266.94 Sq/ft

Unfold Size (L*W*H). 5960mm x 4634mm x 2728mm 19' 6 41/64'' x 15' 2 7/16' * 8'1 13/32''

Packing Size(L*W*H) 5960mm x 2300mm x 2728mm 9' 6 41/64'' x 7' 6 35/64'' x 8' 1 13/32''

Interior Ceiling Height. 2500mm / 8' 2 27/64''

Toilet Area. 2.5K N/m².


Wind. 3.0K N/m²

Dead load of Floor. 0.5K N/m²

Snow. 2.5K N/m²

Non-Accessible Roof. 0.5K N/m²

Live Load of Floor. 2K N/m²



Design and modular prefab house of 27,6 m²

An open and optimized living space

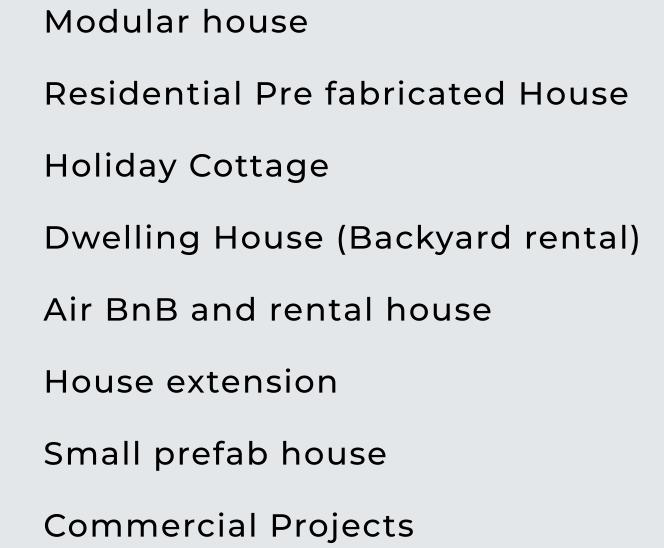
An innovative and economical housing solution



According to your preferences Choose the house that suits your lifestyle

At Ezhomes, the future of housing is taking shape through our affordable prefabricated and modular homes systems. Dare the new era of construction, combining innovative design, intelligent solution to gain speed, simplicity and efficiency.













AFFORDABLE HOMEOWNERS, REAL ESTATE GOVERNMENT

SHOP ONLINE 24/7 INSTALL IN 8 HOURS

BUILD YOUR DESIGN