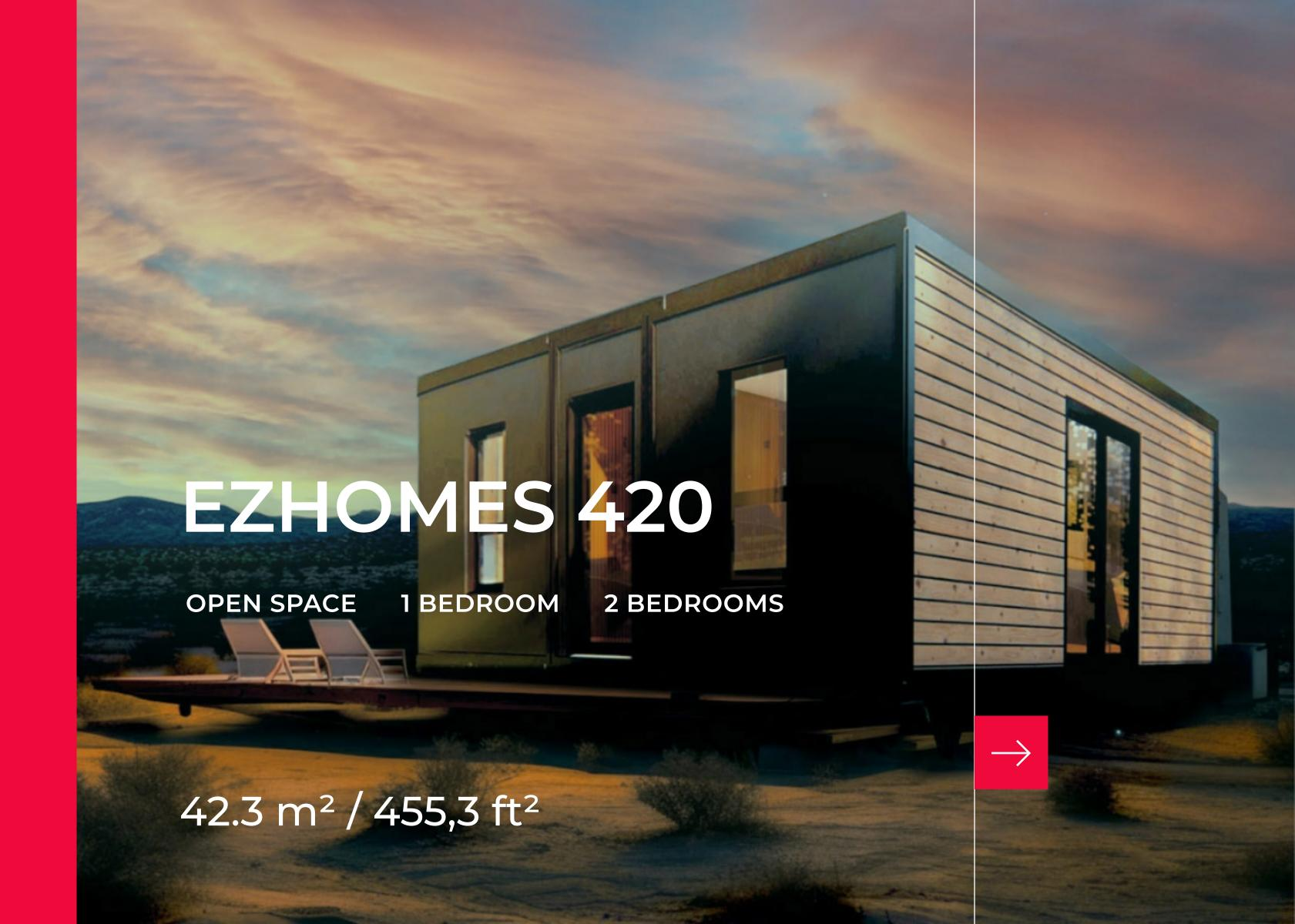


EZHOMES LIMITED

www.ezhomesworld.com info@ezhomesworld.com





Certified and guaranteed

YOUR HOME IN A FEW DAYS

Ezhomes offers the most affordable solution to simplify your life and facilitate your real estate purchase process online, providing the best prices on the market.


Choose simplicity and efficiency. Choose Ezhomes!











EZHOMES 420

Area: 39.8m²/418.72Sq/ft

Net Indoor Area: 36m²/ 387.50Sq/ft

Unfold Size (L*W*H)

5960mm x 6670mm x 2578mm

19' 7" x 21' 11" x 8' 5"

Packing Size (L*W*H):

5960mm x 2300mm x 2578mm

19' 7" x 7' 7" x 8'5"

Interior Ceiling Height

2350 mm / 7' 9"

Wind Load: 3.0K N/m² / 62,66 lb/ft²

Floor Load: 2.0K N/m² / 41,77 lb/ft²

Roof Dead Load: 0.5K N/m² / 10,44 lb/ft²

Snow Load: 2.5KN/M² / 52.21 lb/ft²

Roof Live Load: 0.5K N/m² / 10,44 lb/ft²

* This model is available in 3 different versions:

Open space, 1 bedroom, 2 bedrooms

ALL-WEATHER RESILIENCE

The houses are designed to be resilient in all weather conditions with their iconic architecture and flexible design. They feature innovative structures and adapt to diverse environments, settings them apart from conventional designs. Combining architectural tradition, creativity and modern design.



Rapid installation 8-hour assembly



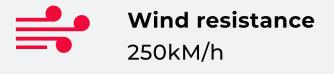
Seismic resistanceGrade9

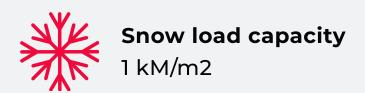


Soundproofing



Anticorrosion 20 years







Fire resistanceGrade 3 (0.5 hours)



Service life 50 years III

LAYOUT PLAN

available in three different versions

With an area of 42,3 m², this house offers an ideal living space. This house can be used as a holiday home or housing solution.







OPEN SPACE 1 BEDROOM 2 BEDROOMS

EXTERIOR: Customizable facades


Various exterior coverings are available to choose from, allowing you to personalize this house and customize it to your tastes and environment.



Facade metal board



Facade cladding composite bricks



Wood composite facade cladding

REFINED INTERIOR AND FURNITURE


Perfect exterior line furniture according to the best trends






REFINED INTERIOR AND FURNITURE

Perfect exterior line furniture according to the best trends






EXTERIOR LOOKING







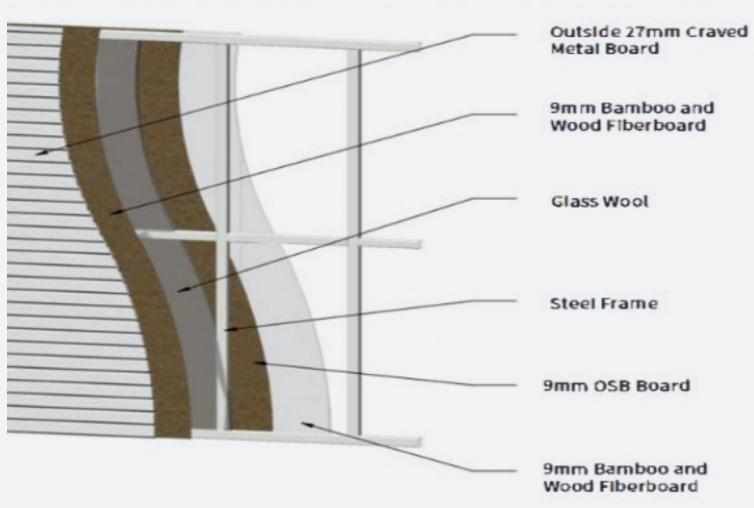


CEILING MODULE

3 In total, applied 80*80 steel frame (Q355, wall thickness 2.5mm), the square tube Is galvanzled and sprayed with plastic.

0.016" Colored Steel Sheet (Surface AZMI00g/n-f+PE coated 20/5um)+ Steel Frame +3.14" PU+ 0.35mm Bamboo and Wood Fiberboard (Width 23.62").

SECTION VIEW OF FOLDABLE WALLBOARD



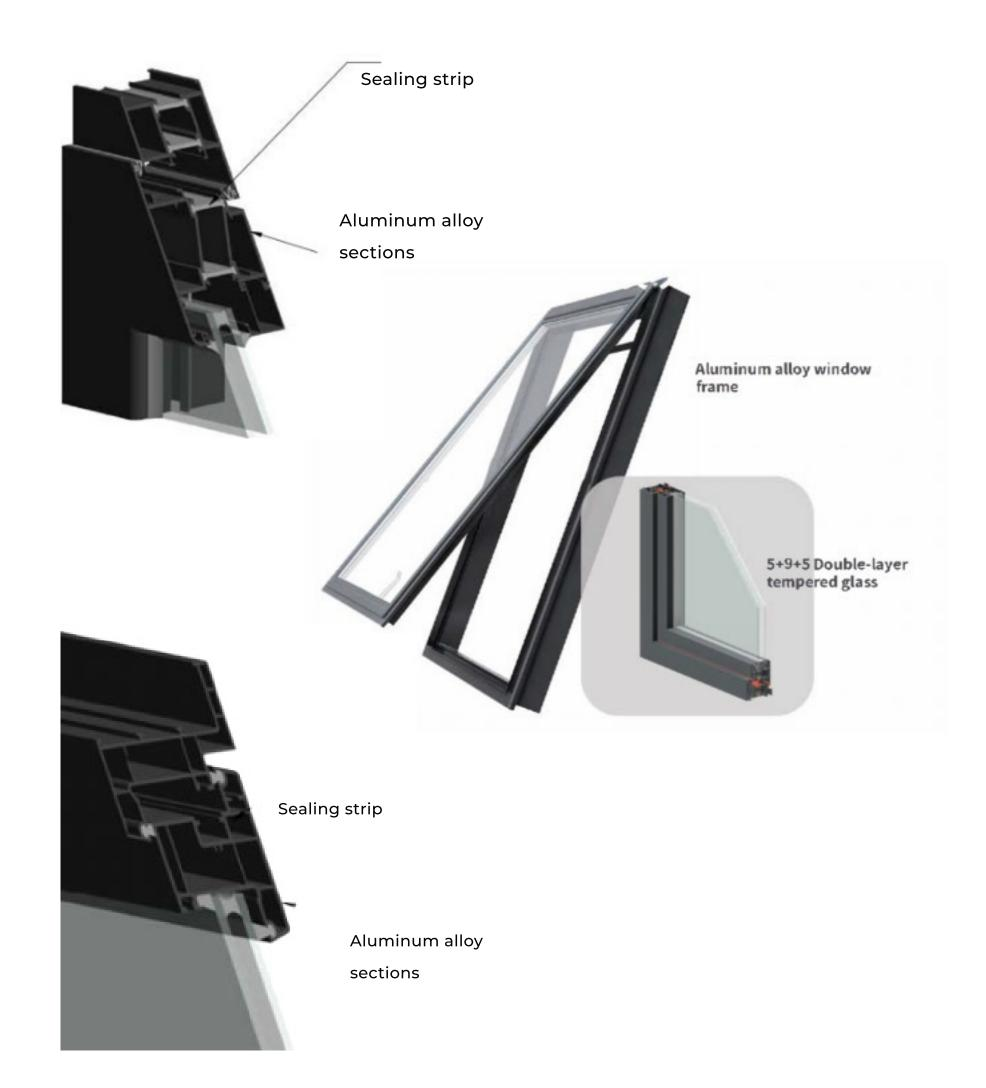
DOOR & WINDOWS MODULE




Aluminum alloy door frame



5+9+5 Double-layer tempered glass



APPLICATION

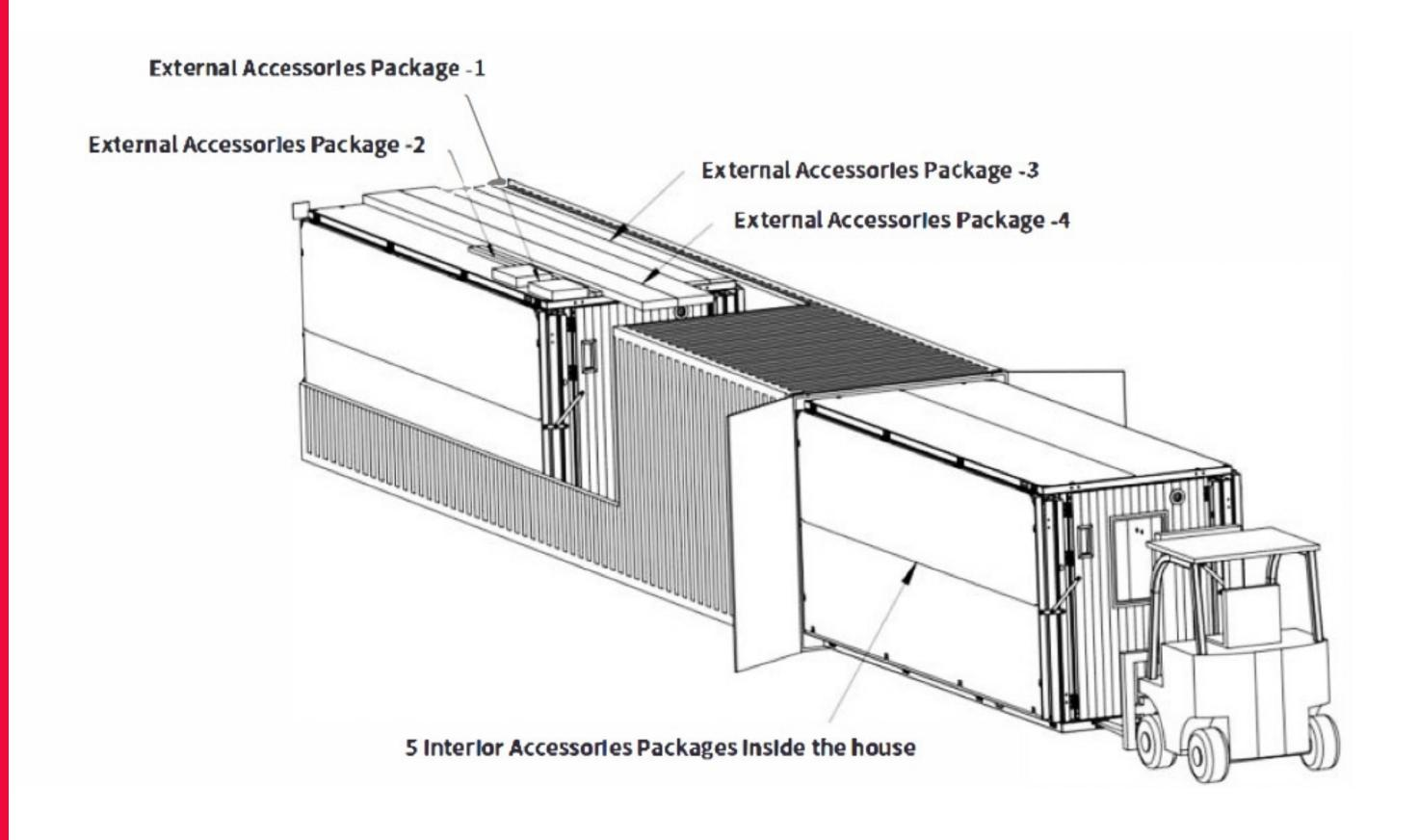






PACKAGE PLAN





Package Plan

Package size: 235,43" X 84,05" X 100,59 "

40ft HQ container can accommodate 2 sets of SPD.



If you need more information about our services or want to schedule a consultation, please contact our team.

EZHOMES LIMITED www.ezhomesworld.com info@ezhomesworld.com



